English







DE-AU ACCESS POINT



Version 12/12/2017

CONTENTS

1 - DESCRIPTION OF THE SYSTEM	3
2 - OVERVIEW	4
3 - ACCESS POINT DESCRIPTION	5
4 - LIST OF SUPPLIED ACCESSORIES	6
5 - ACCESS POINT INSTALLATION	7
5 - 1 Direct Installation to the TX-BOX : 5 - 2 Installation with the supplied adapter: 5 - 3 Installation with PoE switch:	7 7 7
6 - TECHNICAL FEATURES	8
7 - TECHNICAL TROUBLESHOOTING	9
8 - WARRANTY	10
9 - CERTIFICATIONS	11

User Guide ACCESS POINT

1 - DESCRIPTION OF THE SYSTEM



Overline Systems - www.digitear.eu - digitear-support@overline-systems.com

2 - OVERVIEW

The ACCESS POINT is a radio antenna ensuring the communication between the BELTPACK and the TX-BOX. The supplied antenna is manufactured by MicroTik and distributed by its partners.

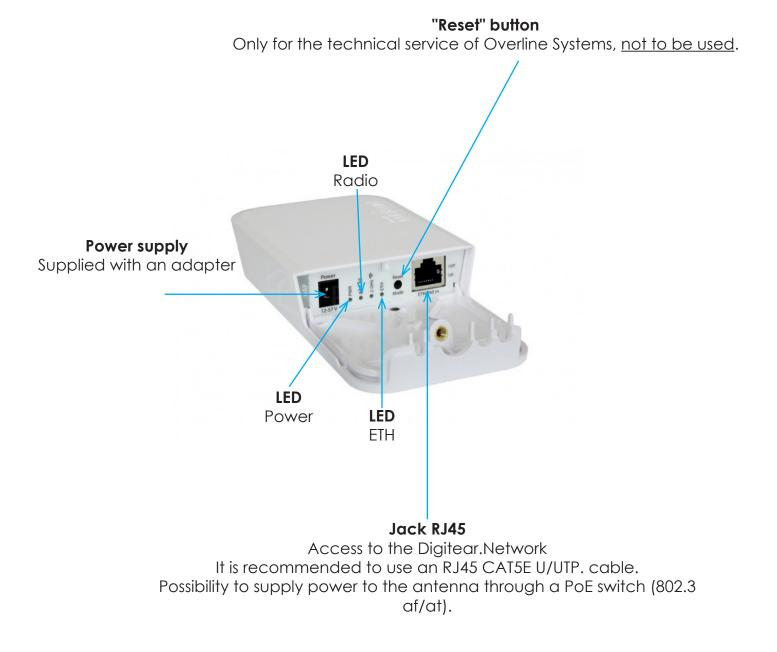
Overline Systems has applied a specific configuration to the antenna in order to optimize its exclusive use within the Digitear.





User Guide available www.digitear.eu

3 - ACCESS POINT DESCRIPTION



User Guide ACCESS POINT

AC adapter 24 V.

4 - LIST OF SUPPLIED ACCESSORIES



Bracket mount for wall or ceiling.

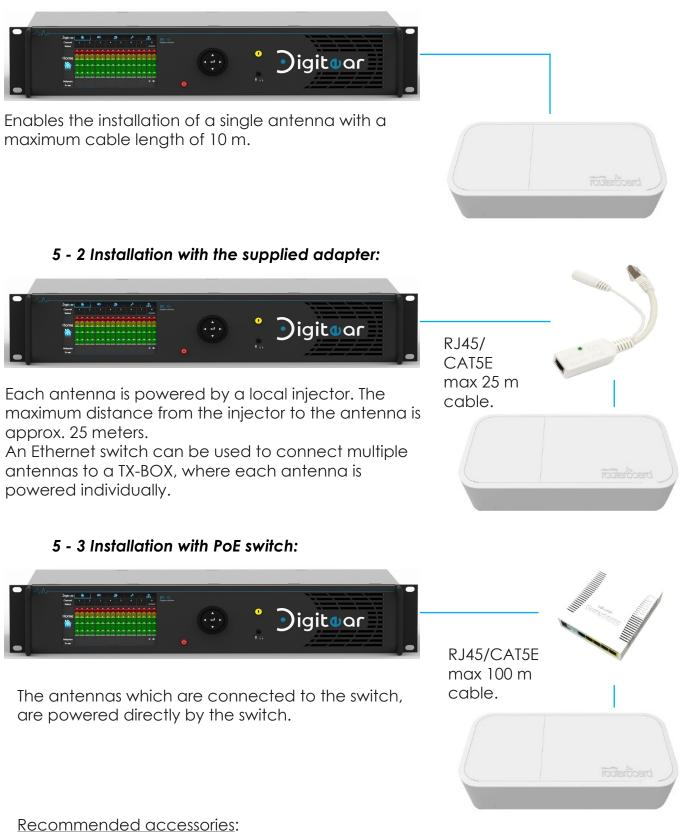
Local PoE Injector. In the case of a connection to a non PoE switch



Overline Systems - www.digitear.eu - digitear-support@overline-systems.com

5 - ACCESS POINT INSTALLATION

5 - 1 Direct Installation to the TX-BOX :

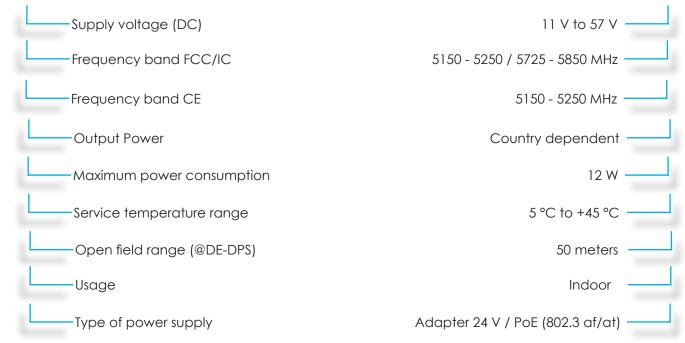


- Switch MIKROTIK RB960PGS hEX PoE.

- Mikrotik RBGPOE-CON-HP PoE adapter in order to ensure compatibility with each switch PoE 8 ports IEEE 802.3af/at.

6 - TECHNICAL FEATURES

Acces Point



Technical notes

For maximum coverage the antenna is to be installed as high as possible and the front panel orientated towards the area of use.

The "RESET" button shall not be used because it reprograms the antenna with the manufacturer's default settings. The provided Overline Systems antenna was configurated for utilization of the Digitear network.

The antenna configuration is compatible with the majority of network installations. A particular configuration can be realized upon request. Please contact our Overline Systems Support if needed.

Several ACCESS POINT can be installed via a PoE switch, to increse the radio coverage area.

7 - TECHNICAL TROUBLESHOOTING

- The BELTPACK does not connect:

* Try again by placing the BELTPACK near the ACCESS POINT.

* Try again with another BELTPACK.

 * Check connection between the ACCESS POINT and the TX-BOX.through the RJ45 cable.

* Open the ACCESS POINT cover for visual inspection

>- Check the presence of the Power LED. If the Power LED is not present, then contact the support.

>- Check the presence of the Radio LED. If the Power LED is not present, then contact the support.

8 - WARRANTY

Elements NOT covered by the guarantee.

This warranty covers only defects in parts and manufacturing of the product. This warranty does not cover:

- Periodic maintenance and repair or replacement of parts as a result of normal wear and tear.

- Transportation costs and the risks associated with the sending and retrieval of the product by the final customer

- Any adaptation of the product which would be necessary for the purpose of complying with the technical or safety standards applicable in a country other than that for which the product was originally designed and manufactured;

- Consumable elements (elements which are intended to be replaced periodically during the life of the product, for example ear tips, batteries-beyond 12 months to date of purchase-, connecting cables, etc.);

- Damage or defects in the product resulting from:

- Improper use or installation of the product (use or installation not in accordance with the use to which the product is intended, installation or use not in accordance with the Digitear instructions or the technical or safety standards in force in the country where it is used, etc.)

- Maintenance of the product not in accordance with the Digitear instructions or negligence in the maintenance of the product.

- Improper handling or mistreatment of the product (false maneuvers, fall, shock, immersion, etc.) or an improper environment (poor ventilation, vibration, exposure to moisture, excessive heat, contact with sand or any Other substance, improper power supply, etc.)

- The use of the product with a product (hardware or software), consumable, accessory or peripheral not compatible or defective, an adaptation of the product for the purpose of complying with the technical or safety standards applicable in a country other than that for which the product was originally designed and manufactured;

- A modification or repair of the product not carried out by a service provider approved by Overline Systems

- Cases of force majeure, sinister (fire, flood, etc.), lightning, etc.

- Produit: DIGITEAR (TX-BOX, Charger Box, BELTPACK, INEAR)

Warranty Period: 24 months parts and labor in workshop Battery: 12 months (starting from the date of purchase) ACCESS POINT: Covered by the original manufacturer's warranty.

No sole accessory will be accepted or repaired by our repair centers.

Overline Systems - www.digitear.eu - digitear-support@overline-systems.com

9 - REGULATORY COMPLIANCE

Regulary compliance information may be obtained by referring to the documentation delivered with the product (wAP series) or by visiting the following web page: <u>http://routerboard.com/doc/</u>

Operations in the 5,15-5,25GHz band are restricted to indoor usage only.

Any changes or modifications not expressly approved by the party responsible for compliance could void the user's authority to operate this equipment.